

MICHAELANASTASSIADES

White Porcelain Series TS1, Ceiling & Wall Mounted, 2017





Bulb specifications

Bulb specifications 240V S14s opal LED tube Radium Raledina 9W / 500mm ø29mm 450lm / 2700K

Bulb not supplied in 120V version

Product specifications

Input voltage: 120V / 240V Maximum wattage: 9W

Dimmable: yes

Mounting options: Surface ceiling or wall mount

Product weight: ~1kg

Mud-in-plate option that can be plastered over the junction box available upon request

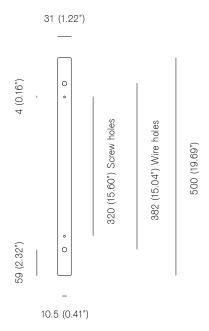
Cleaning Instructions

Before cleaning, lighting fixtures must be turned off and unplugged from mains electricity. Whilst cleaning them please be extremely careful.

Porcelain body: Use a lightly damp soft dust cloth and gently go over marks until clean. Dry it afterwards with a soft dust cloth. Make sure the product is completely dry before switching the electricity on.

Glass tube: Remove the bulb from the product. Using a lightly damp cloth, clean only the outside of the sphere and dry it with a dry soft dust cloth. Only put the glass bulb back on the product once it is fully dry.

Backplate




Dimensions may vary due to handmade nature of product.

Mounting screws not included.


M4 countersunk screw recommended, handscrew into backplate to surface.

MICHAELANASTASSIADES

White Porcelain Series TS2, Ceiling & Wall Mounted, 2017



White Porcelain Series TS2, Ceiling & Wall Mounted, 2017 Glazed porcelain body



Bulb specifications

Bulb specifications 120V / 240V S14s opal LED tube Radium Raledina 16,5W / 1000mm ø29mm 1000lm / 2700K

Product specifications

Input voltage: 120V / 240V Maximum wattage: 16,5W

Dimmable: yes

Mounting options: Surface ceiling or wall

Product weight: ~3kg

Mud-in-plate option that can be plastered over the junction box available upon request


Cleaning Instructions

Before cleaning, lighting fixtures must be turned off and unplugged from mains electricity. Whilst cleaning them please be extremely careful

Porcelain body: Use a lightly damp soft dust cloth and gently go over marks until clean. Dry it afterwards with a soft dust cloth. Make sure the product is completely dry before switching the electricity on.

Glass tube: Remove the bulb from the product. Using a lightly damp cloth, clean only the outside of the sphere and dry it with a dry soft dust cloth. Only put the glass bulb back on the product once it is fully dry.

Backplate



Dimensions may vary due to handmade nature of product. Mounting screws not included.

M4 countersunk screw recommended, handscrew into backplate to surface.

Michael Anastassiades' design philosophy is to preserve the inherent qualities of given material. All of our products are handmade and come in natural finishes, exposed to the elements without any protective lacquers. We look at oxidisation as part of a process that adds to the patina of an object, increasing beauty with time. We try our best for all goods to leave our premises in pristine condition, but sometimes products may arrive with minor oxidisation marks.

Whilst every effort is made to ensure accurate representation of product colours, finishes and dimensions, Michael Anastassiades Ltd reserves the right to alter these details without notice, in compliance with its own production needs, technological changes or in response to the current market needs. Colour swatches are for reference only; Michael Anastassiades Ltd cannot guarantee exact colour match for any product finishes.

All designs are protected under copyright law. Michael Anastassiades holds the exclusive manufacturing and distribution rights worldwide. Copying will be prosecuted.

All light fixtures in this catalogue have CE marking compliance.

Michael Anastassiades Ltd.
50 Rochester Pl, London NW1 9JX, UK
T +44 (0)20 7928 7527
sales@michaelanastassiades.com
www.michaelanastassiades.com
© 2019 Michael Anastassiades Ltd. All rights reserved.